

# LKNCY 2023Q3 Earnings Presentation

**November 1, 2023** 























### **DISCLAIMER**

This presentation contains certain financial measures that are not recognized under generally accepted accounting principles in the United States ("GAAP"), including non-GAAP operating income/(loss), non-GAAP net income/(loss), non-GAAP basic and diluted net income/(loss) per ADS. The presentation of these non-GAAP financial measures is not intended to be considered in isolation or as a substitute for the financial information prepared and presented in accordance with GAAP. For a reconciliation of these non-GAAP financial measures to the most directly comparable GAAP measures, please see the table captioned "Reconciliation of Non-GAAP Measures" in the earnings release.

This presentation contains forward-looking statements within the meaning of Section 21E of the U.S. Securities Exchange Act of 1934, as amended. These forwardlooking statements are made under the "safe harbor" provisions of the U.S. Private Securities Litigation Reform Act of 1995. These statements can be identified by terminology such as "will," "expects," "anticipates," "future," "intends," "plans," "believes," "estimates," "potential," "continue," "ongoing," "targets," "guidance" and similar statements. Luckin Coffee may also make written or oral forward-looking statements in its periodic reports to the U.S. Securities and Exchange Commission (the "SEC"), in its annual report to shareholders, in press releases and other written materials and in oral statements made by its officers, directors or employees to third parties. Any statements that are not historical facts, including statements about Luckin Coffee's beliefs and expectations, are forward-looking statements. Forward-looking statements involve inherent risks and uncertainties. A number of factors could cause actual results to differ materially from those contained in any forward-looking statement, including but not limited to the following: the expense, timing and outcome of existing or future legal and governmental proceedings or investigations in connection with Luckin Coffee; the outcome and effect of the restructuring of Luckin Coffee's financial obligations; Luckin Coffee's growth strategies; its future business development, results of operations and financial condition; the effect of the non-reliance identified in, and the resultant restatement of, certain of Luckin Coffee's previously issued financial results; the effectiveness of its internal control; its ability to retain and attract its customers; its ability to maintain and enhance the recognition and reputation of its brand; its ability to maintain and improve quality control policies and measures; its ability to establish and maintain relationships with its suppliers and business partners; trends and competition in the coffee industry or the food and beverage sector in general; changes in its revenues and certain cost or expense items; the expected growth of China's coffee industry or China's food and beverage sector in general; governmental policies and regulations relating to Luckin Coffee's industry; and general economic and business conditions globally and in China and assumptions underlying or related to any of the foregoing. Further information regarding these and other risks, uncertainties or factors is included in Luckin Coffee's filings with the SEC. All information provided in this presentation is as of the date of this presentation, and Luckin Coffee undertakes no obligation to update any forward-looking statement, except as required under applicable law.



1 BUSINESS UPDATE

FINANCIAL
HIGHLIGHTS

# 1 BUSINESS UPDATE



# Another strong quarter with record high average monthly transacting customers

#### **Total net revenues**

RMB7.2 billion

+84.9% YoY increase

**Average monthly** transacting customers<sup>(1)</sup>

58.5 million

+132.9% YoY increase

SSSG<sup>(2)</sup> (self-operated stores)

19.9%

Store-level operating profit<sup>(3)</sup> (self-operated stores)

23.1%

store-level profit margin<sup>(4)</sup>

**RMB1,185.4** million

**GAAP Operating** income

13.4% operating income margin

RMB961.7 million

Store footprint worldwide<sup>(5)</sup>

13,273 stores

+2,437 net new store openings(6) QoQ

#### Notes

<sup>(1)</sup> The total of each month's number of transacting customers divided by the number of months during the period (including those of partnership stores and those paid with free-coupons).

<sup>(2)</sup> Defined as the growth rate of total revenue from self-operated stores that have been in operation at the beginning of the comparable period ending with the number of average operating days exceeding 15 days per month in both the current period and last year's comparable period.

<sup>(3)</sup> Calculated by deducting cost for self-operated stores including cost of direct materials (including wastage in stores), cost of delivery packaging materials, storage and logistics expenses, commissions to third-party delivery platforms related to revenues from self-operated stores, store depreciation expense (including decoration loss for store closure), store rental and other operating costs, delivery expense, transaction fees, store preopening and other expenses from the Company's self-operated store revenues.

<sup>(4)</sup> Calculated by dividing store level operating profit by total revenues from self-operated stores, which include net revenue from the sales of freshly brewed and non-freshly brewed and non-freshly brewed and delivery fees derived from self-operated stores paid by the Company's customers.

<sup>(5)</sup> The number of stores (including stores in the overseas market) open at the end of the period, excluding unmanned machines.

<sup>(6)</sup> The number of gross new stores (including stores in the overseas market) opened during the period minus the number of stores (including stores in the overseas market) permanently closed during the period.

# Rapid expansion with more than 2,400 net new store openings in Q3 2023



**Footprint outside China** 

18

+11

Total stores\*

**Net new store openings**(1)



## Maotai latte brews up new craze with record high sales in a day



JIANGXIANG FLAVORED LATTEE

New Record for the 1st day of launch

5.42+ million cups

RMB 100+ million

New transacting customers acquired 让高品质咖啡进入 【9.9时代】 30+ million Cumulative transacting customers<sup>(1)</sup> 200+ million Average monthly transacting customers<sup>(2)</sup> 50<sup>+</sup> million

Notes:

(1) As of September 30, 2023.

(2) The total of each month's number of transacting customers divided by the number of months during the period (including those of partnership stores and those paid with free-coupons).

## Being a force for brighter future

#### Boosting the Sustainable Business

Enhancing corporate governance, continuously pursuing product quality, and providing an inclusive and expansive development platform for employees to lay the foundation for the company's long-term growth and drive sustainable value creation.

#### Governance

Business Ethics, Risk Management **Compliance Operations** Information Security and Privacy Protection

#### **Employee**

Talent Management and Development Occupational Health and Safety Diversity and Equality

#### **Product**

**Product Innovation** Product Quality and Food Safety

#### **Store & Factory**

**Green Production and Operation** 

#### Co-building a responsible value chain

Continuously strengthening the sustainability and resilience of the supply chain, creating a better consumer and service experience, and collaborating with value chain partners to promote high-quality industry development.

#### Supplier

Supply Chain Compliance Management Responsible Sourcing

#### Customer

Meeting Customer Needs Responsible Marketing

#### Improving a better planet

Supporting the global actions on climate change and biodiversity conservation, conveying sustainable and healthy lifestyle philosophy, proactively taking responsibility for social contribution, to promote the co-prosperity of people and ecosystems.

#### Social

Community and Philanthropy Publicity and Education

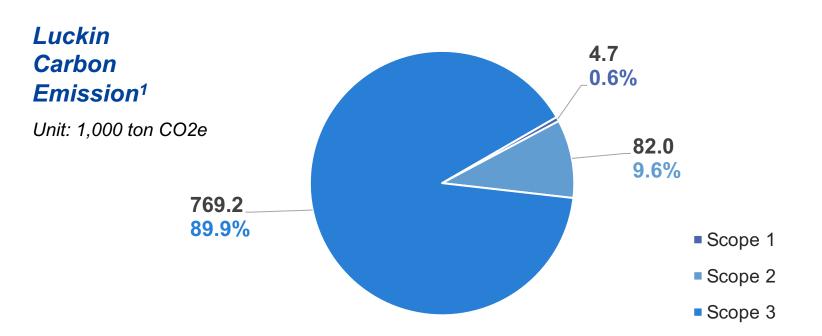
#### **Environment**

Response to Climate Change Water Resource Management Biodiversity Conservation

Waste Management and Circular Economy

# Completed company carbon inventory and verification by Bureau Veritas for the first time

The scope of the verification includes Luckin Coffee's office areas, factories and stores in 2022, laying the development foundation for the of future carbon reduction targets.



#### Completed product carbon footprint verification for the first time

Compared to regular Latte, one cup of Coconut Milk Latte has

(hot drink)

- 55% carbon footprint

(iced drink)

- 42% carbon footprint



(1) Carbon emission

Digital

and Intelligent

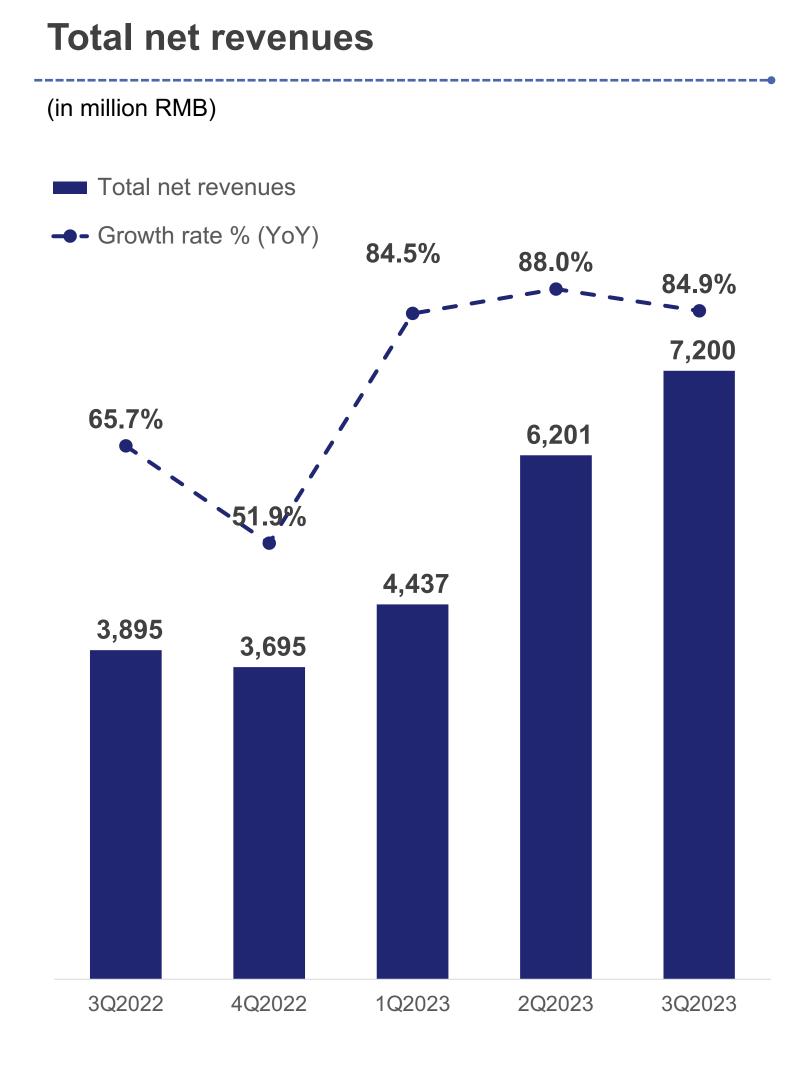
**Empowering** 

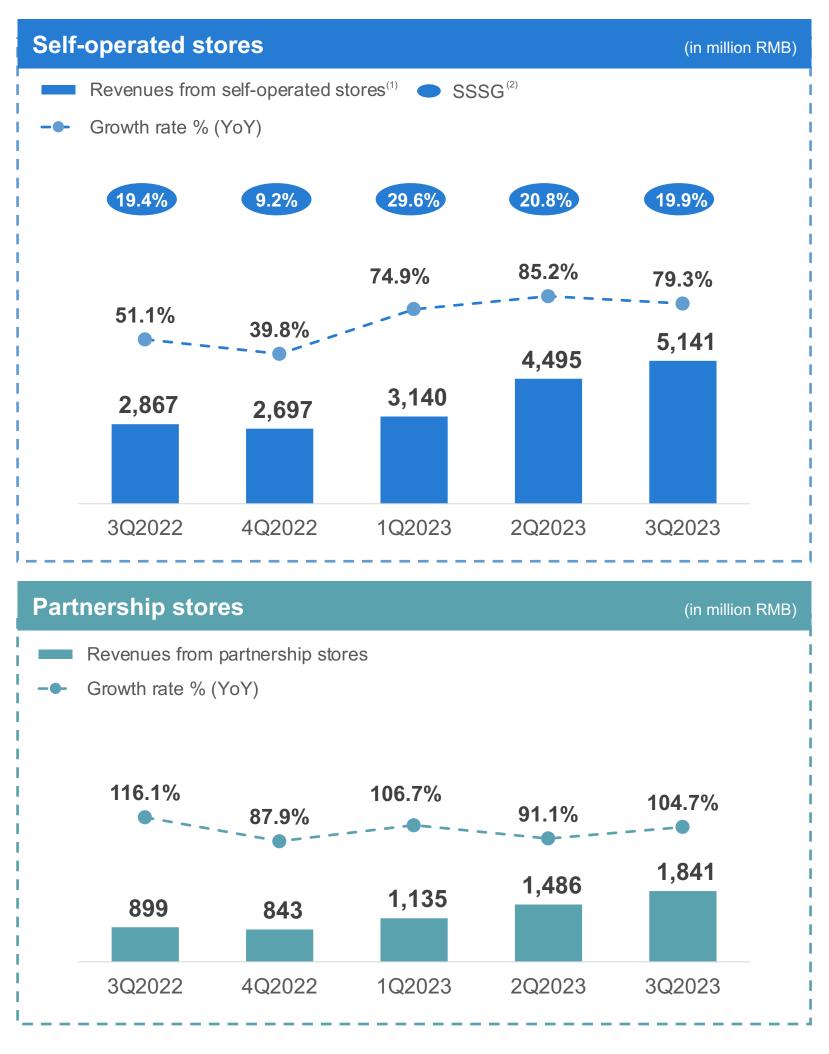
- Scope 1 emissions are direct emissions from owned or controlled sources.
- Scope 2 emissions are indirect emissions from the generation of purchased energy.
- Scope 3 emissions are all indirect emissions (not included in scope 2) that occur in the value chain of the reporting company, including both upstream and downstream emissions. (2) Product carbon footprint, or product life cycle emissions, are all the emissions associated with the production and use of a specific product, from cradle to grave, including emissions from raw materials, manufacture, transport, storage, sale, use and disposal.

# FINANCIAL HIGHLIGHTS



# Strong revenue growth driven by rapid market expansion and rising monthly transacting customers

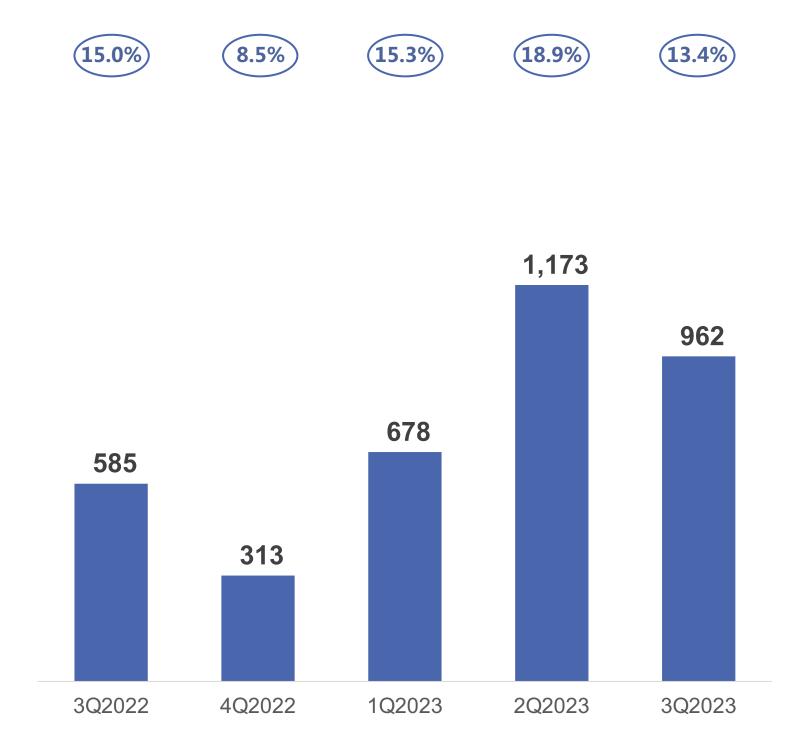






(in million RMB)





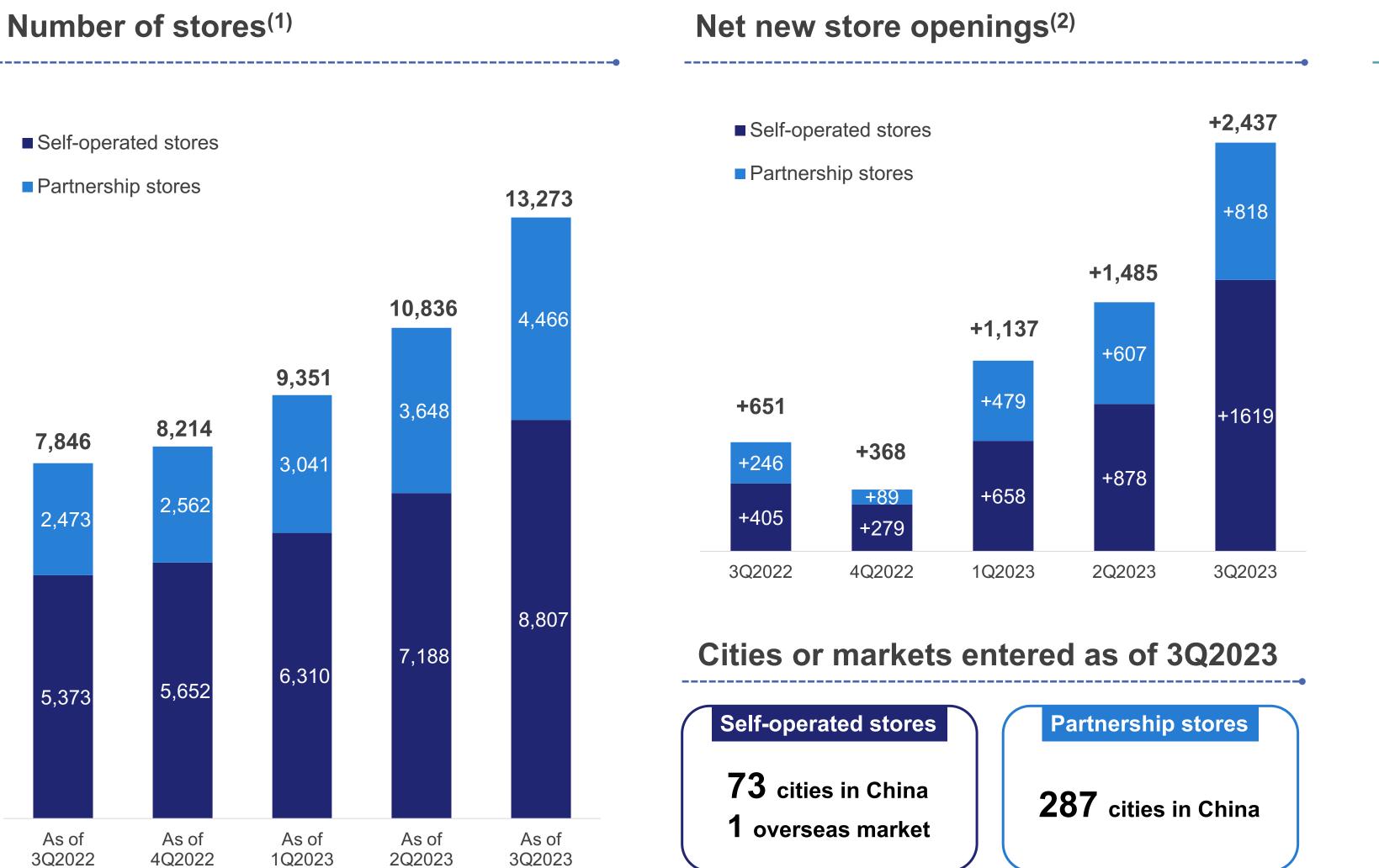
Notes:

(2) Defined as the growth rate of total revenue from self-operated stores that have been in operation at the beginning of the comparable period and were not closed before the current period and last year's comparable period.

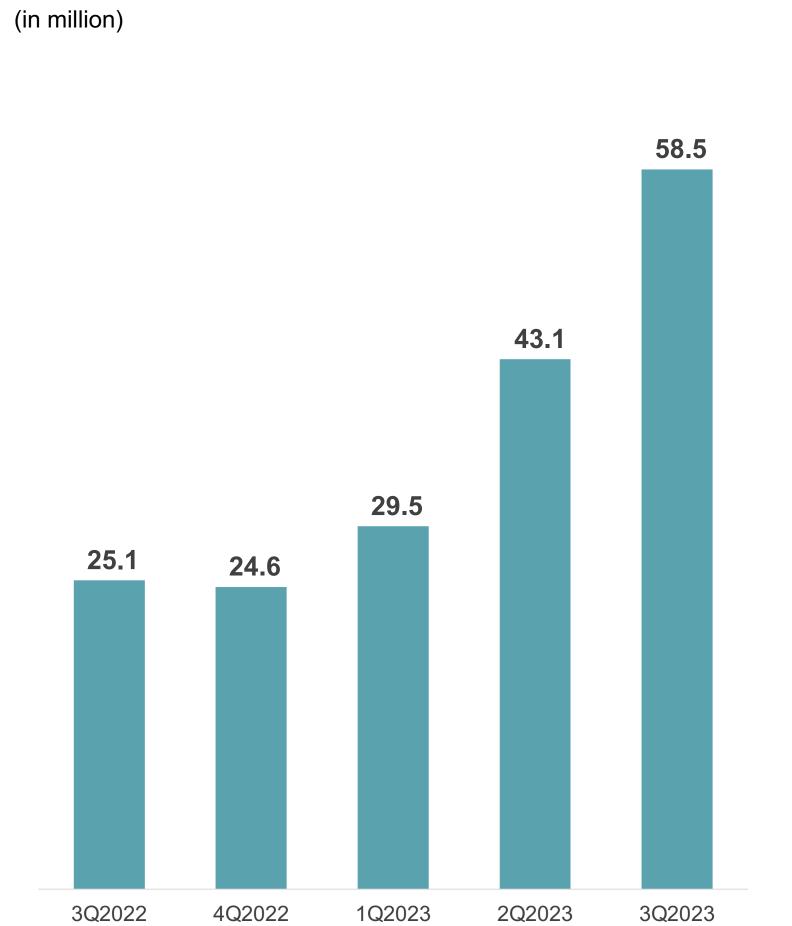


<sup>(1)</sup> Defined as net revenue from the sales of freshly brewed and non-freshly brewed items through self-operated stores, and delivery fees derived from self-operated stores paid by the Company's customers.

# Continuously leading the market with more than 13,000 stores at the end of Q3 2023



#### Average monthly transacting customers<sup>(3)</sup>



Notes:

(3) The total of each month's number of transacting customers divided by the number of months during the period (including those of partnership stores and those paid with free-coupons).

<sup>(1)</sup> The number of stores (including stores in the overseas market) open at the end of the period, excluding unmanned machines.

<sup>(2)</sup> The number of gross new stores (including stores in the overseas market) opened during the period minus the number of stores (including stores in the overseas market) permanently closed during the period.

# Healthy margin profile attributable to operational efficiency and scale benefits

# Net profit margin

(As reported)
13.7%

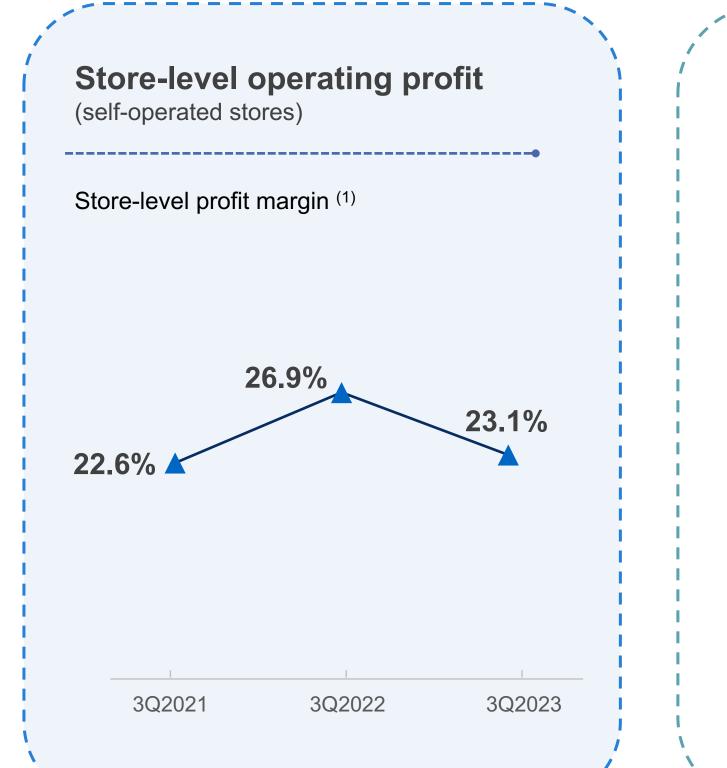
DTA valuation allowance release

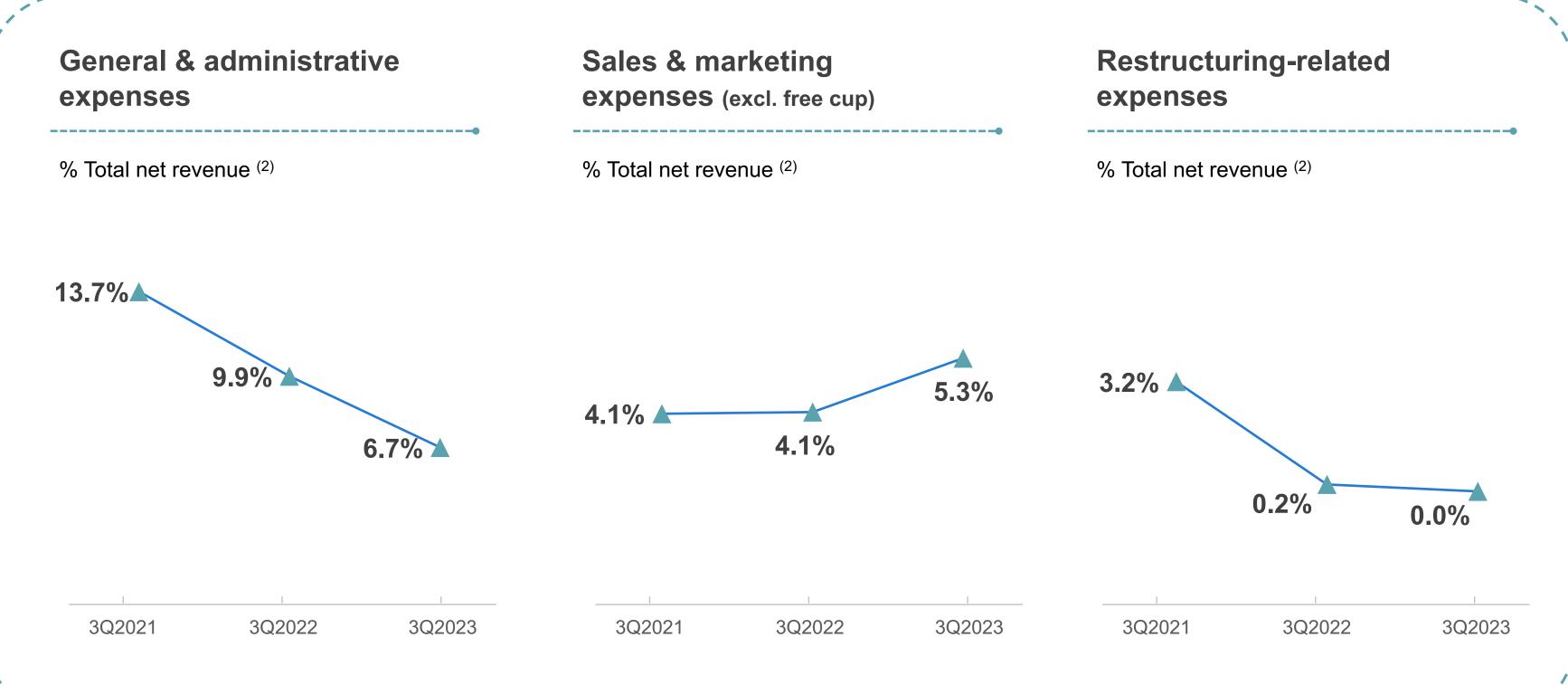
10.2%

RMB988million

RMB252 million

RMB736 million





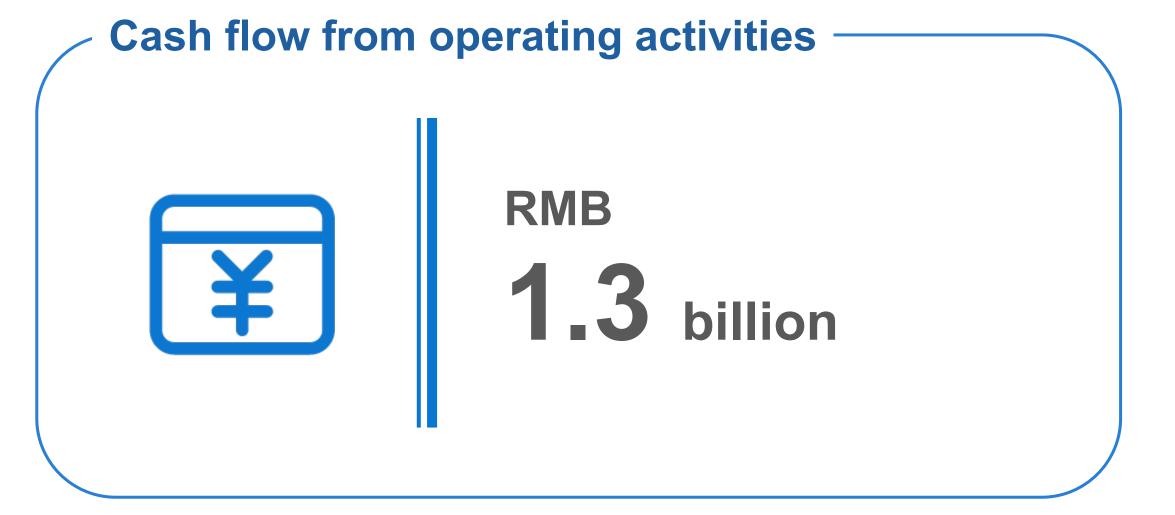
Notes:

luckin coffee 端韓

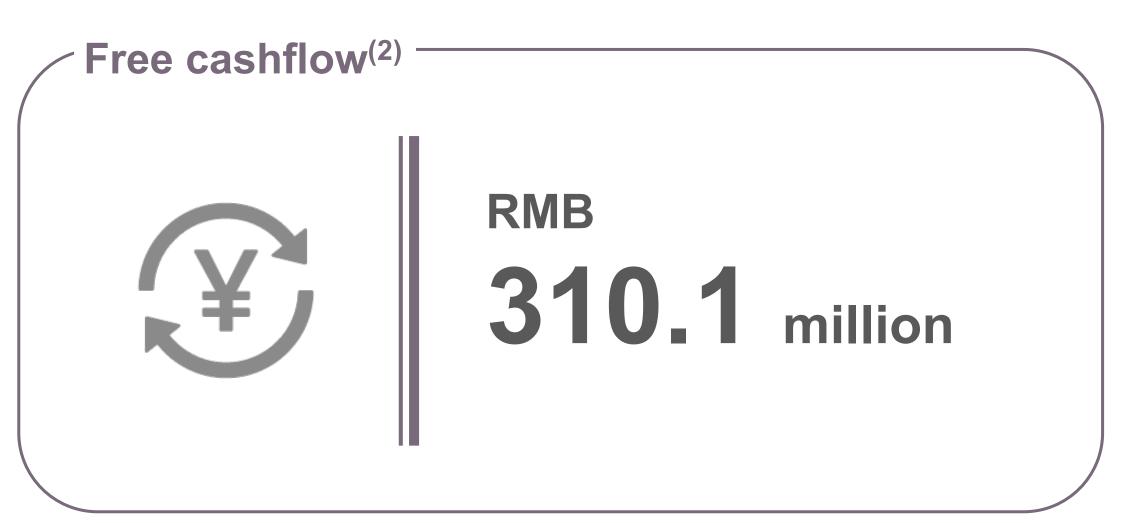
<sup>(1)</sup> Calculated by dividing store level operating profit, which is calculated by deducting cost for self-operated stores including wastage in stores), cost of delivery packaging materials, storage and logistics expenses, commissions to third-party delivery platforms related to revenues from self-operated stores, store depreciation expense (including decoration loss for store closure), store preopening and other expenses from the Company's self-operated store revenues, by total revenues from self-operated stores.

# Balance sheet, liquidity and cash generation

# Cash at bank and on hand<sup>(1)</sup>







# Leadership updates: promoted young talents to aid future growth



THINK BIG!

GROW TOGETHER!





# Q&A